♦ beanstackguides

In the App

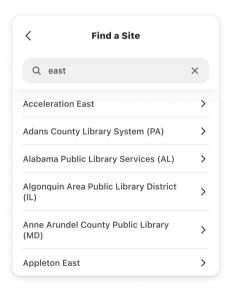






Log In

- To download the Beanstack app, visit the Apple App Store or Google Play Store and search for Beanstack.
- Open the app and click 'Find your school or library.' Find your school and follow the login instructions.



 Use the following steps to log your reading, earn badges, compete against your friends, and more!

Log Your Reading

 Click the plus sign at the bottom of the app and choose 'Reading.'



- Use the search bar to find your book title. Once you see your book, click on the book image and select 'Save.'
- Click 'Log Reading' to enter minutes read. Select 'Done' and celebrate your reading achievement!

PRO TIP: Use the scanner

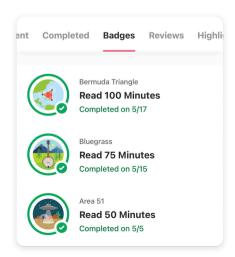
Click the icon to scan the barcode on the back of your book!

Track Your Progress

 Click 'Log' to see your reading activity.

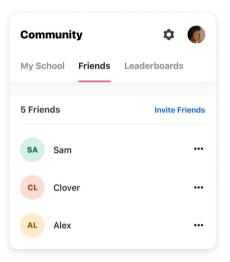


- Log every day to build your reading streak!
- Click on 'Badges' to check out your reading achievements. Keep it up, you reading rockstar!



Connect & Compete with Friends

• Click 'Community' to check out what your friends are reading!



- To add a friend: Click 'Invite Friend' and type in their name.
- Already added friends? Click on a friend's name to see what they are reading and check their reading streak.

PRO TIP

Check out the "Leaderboards" tab for some fun, friendly competition with your friends!