## beanstackguides

## On the Web





ij

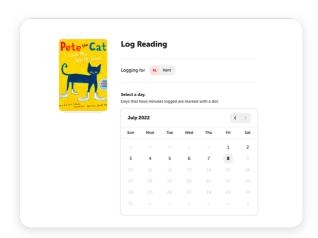
Your district and school add new challenges throughout the year, so make sure to check your "Challenges" tab to register for any new challenges!

## **Log Reading**

Click "Log Reading and Activities" at the top of the page.



Select "Minutes" and fill in the date, minutes, title, and author. Click the book completion toggle to "Finished" if you completed the book. Then click "Log."



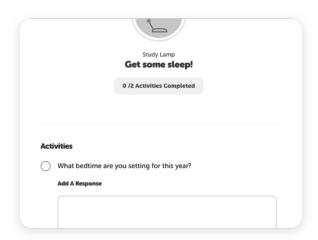
If you earned a badge, you'll see it right away! Check out your progress toward your next badge under the "Logging Badges" tab.

### **Log an Activity**

Click "Log Reading and Activities" at the top of the page.



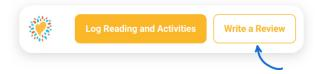
Select "Activities," choose an activity badge and then an activity. Follow the instructions to complete the activity.



If you don't see "Activities" as an option on your site, don't worry! Just check back for a new challenge at your school that includes activities.

#### **Write a Review**

Click "Write a Review" at the top of the page.



Enter the title and author, write your review, and click "Save."

1	Nrite a Review
В	look Title
A	uthor
v	Vould you also like to log this book?

Note: You can also add a review on the "Log Reading" page.

# **†** beanstack guides

## In the App



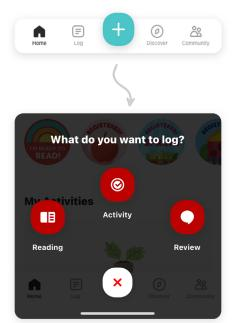


X



#### **First**

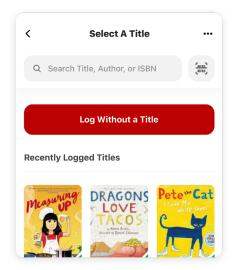
#### Click the + in the tab bar



#### Then

### **Log Reading**

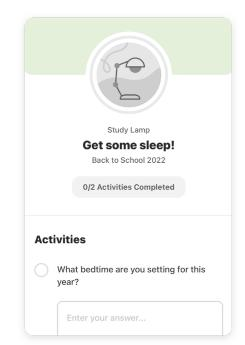
Click "Reading" and choose a way to enter your book title. (Pro tip: scanning the ISBN is the easiest and most fun!)



Click "Start Timer" to automatically time your reading session or "Log Reading" to enter the date, minutes read, and other details. Click "Done" to enter your log.

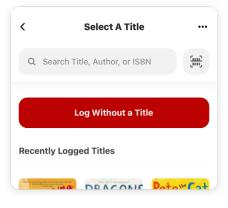
## Log an Activity

Click "Activity," choose an activity badge and then an activity. Follow the instructions to complete the activity.



#### Write a Review

Click "Review" and choose a way to enter your book title.



Enter your review and click "Post."



